
KIN+CARTA

The DTC investment opportunity

Whitepaper 2022



Contents

OTC sector trends and benchmarking	4	Establishing a DTC digital investment thesis	11
Ongoing shift to online drives growth within he largest and least penetrated sectors	5	The markers of a rapidly scalable DTC business	
Emergence of DTC: from a temporary switch o the new norm	6	The DTC KPIs that matter and considerations for use	13
Case study: Trek	7	KPI Assessment: The underlying value proposition	14
Key aspects of businesses with well positioned eCommerce and DTC channels	8	KPI Assessment: Scalable customer acquisition profile	15
OTC strategies for legacy brands – Food & Beverage deep dive	9	KPI Assessment: CX optimization opportunity	16
OTC benchmarking – public valuations over time	10	The operational enablers of DTC scalability: technology	17
		The operational enablers of DTC scalability: digital capabilities	18

KIN+CARTA 2

Preface

The pandemic has driven an unprecedented level of spending directly with brands and migration to online has continued to accelerate, bringing renewed investment focus to this channel.

For this whitepaper, we share sector insights and our unique methodology for evaluating the opportunity this presents for investors. Some highlights of our findings on identifying and valuing acquisition targets across sectors include:

- The shift to DTC has accelerated even within the least penetrated consumer segments, and this growth will continue mid to long-term
- Within Food & Beverage, large players are increasingly looking at DTC opportunities as they seek to bolster sales and reach younger consumers
- DTC businesses continue to deliver strong and growing valuations over time with best-in-class concepts commanding high multiples

We also share our unique approach to diagnosing scalability potential for DTC businesses:

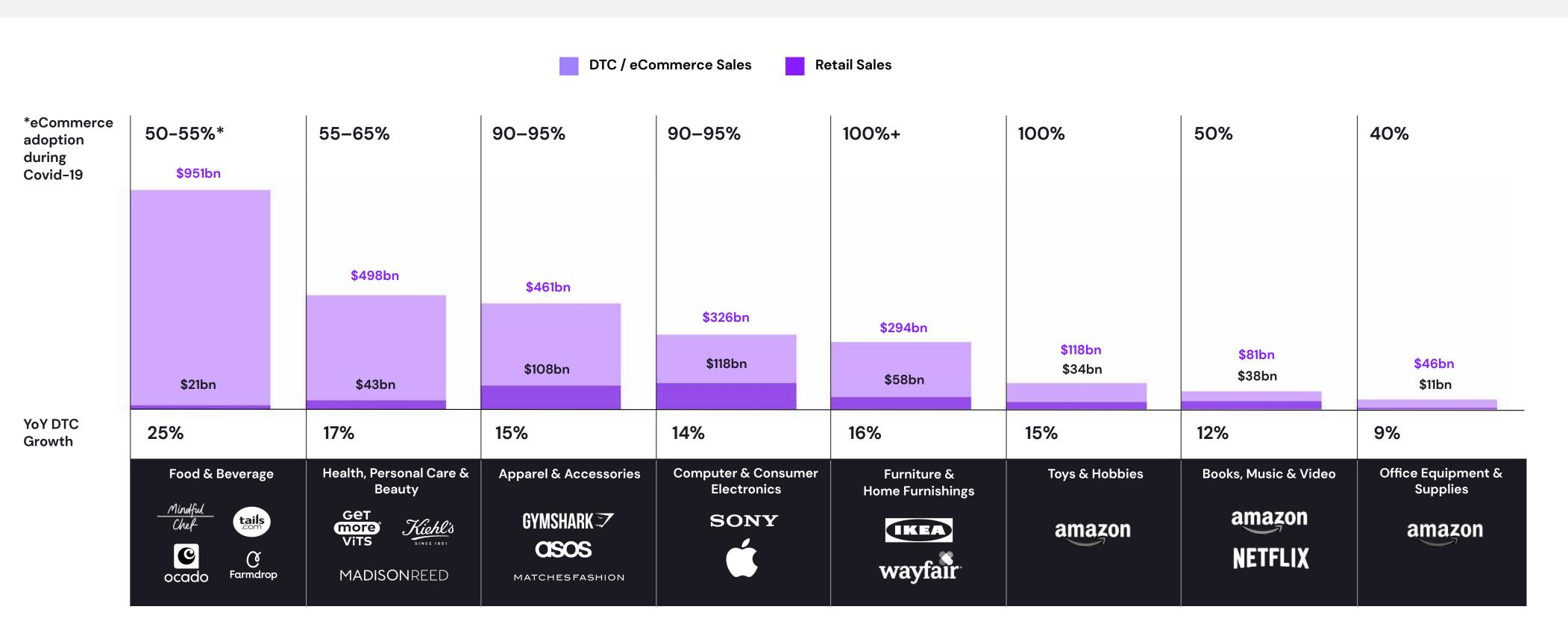
- There are a range of digital KPIs across the customer journey which can help businesses navigate their DTC model and unlock growth potential
- It is important to understand additional drivers which impact the ability to measure and benchmark digital metrics
- We highlight the targeted investments in technology and digital capabilities that can unlock significant growth potential for DTC businesses



DTC sector trends and benchmarking

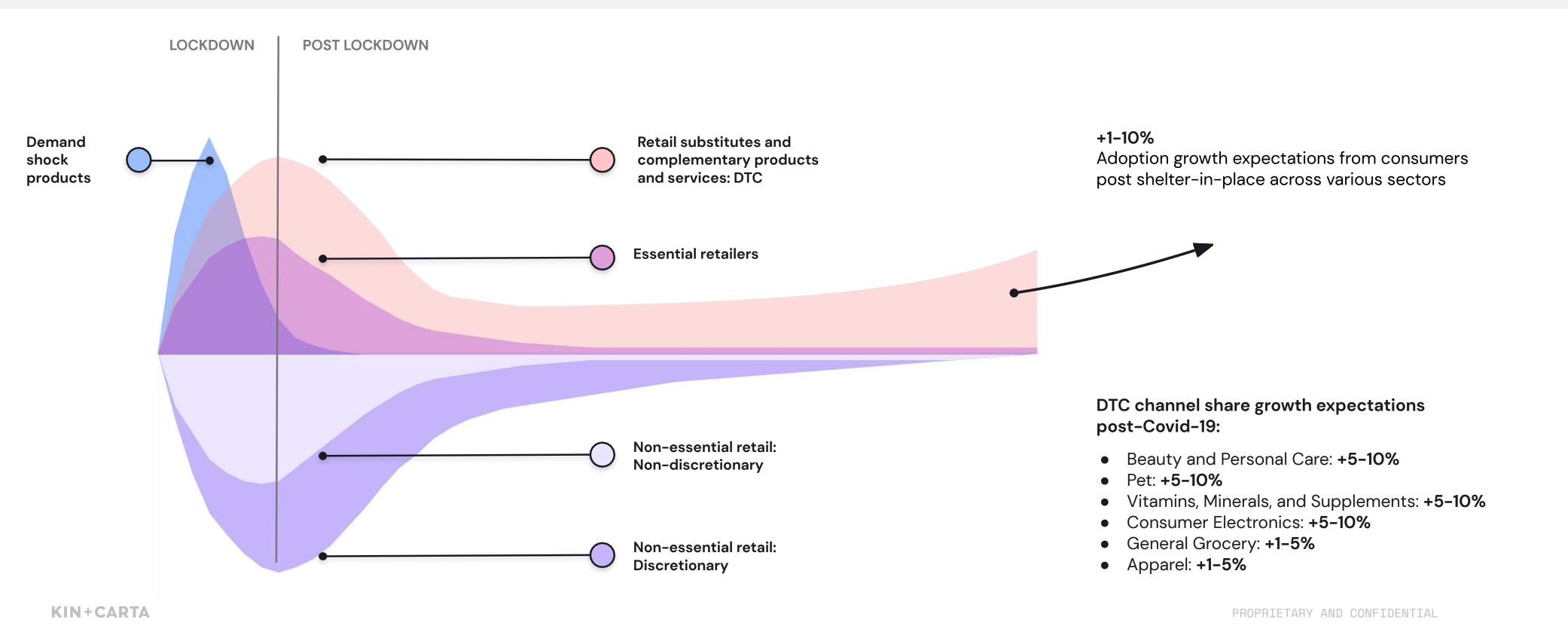
The ongoing shift to online drives growth across sectors

Food & Beverage and Health & Beauty sectors experience the highest DTC YoY growth rates during Covid-19



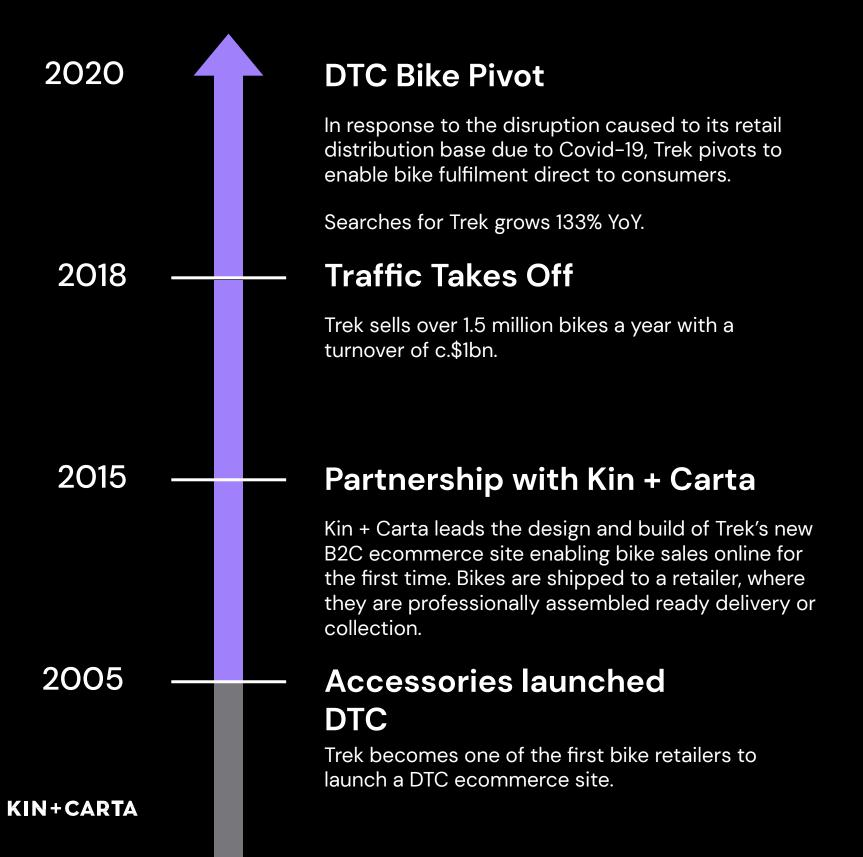
Acceleration of DTC: from a temporary switch to the new norm

Consumers' reaction to the pandemic has resulted in an increased migration to DTC channels that is likely to provide even stronger tailwinds to the sector over the long-term



Case Study: Trek

CX agility in the face of a pandemic



133%
YoY growth in brand searches

50%
Fewer clicks to add to cart



Key aspects of businesses with well positioned eCommerce and DTC channels



1. Proven Models

- Profitable model, proven track record of growth
- Differentiated positioning
- Ability to deliver retention and recurring sales



2. Established Brands

- Clear value proposition, customer traction and digital following
- Reliable and recurring organic traffic from brand equity
- Customer satisfaction supported by brand engagement



3. Investment in Infrastructure

- Personalised, data-driven approach to engage with customers
- Marketing performance and analytics visibility throughout customer journey
- Scalable systems in place



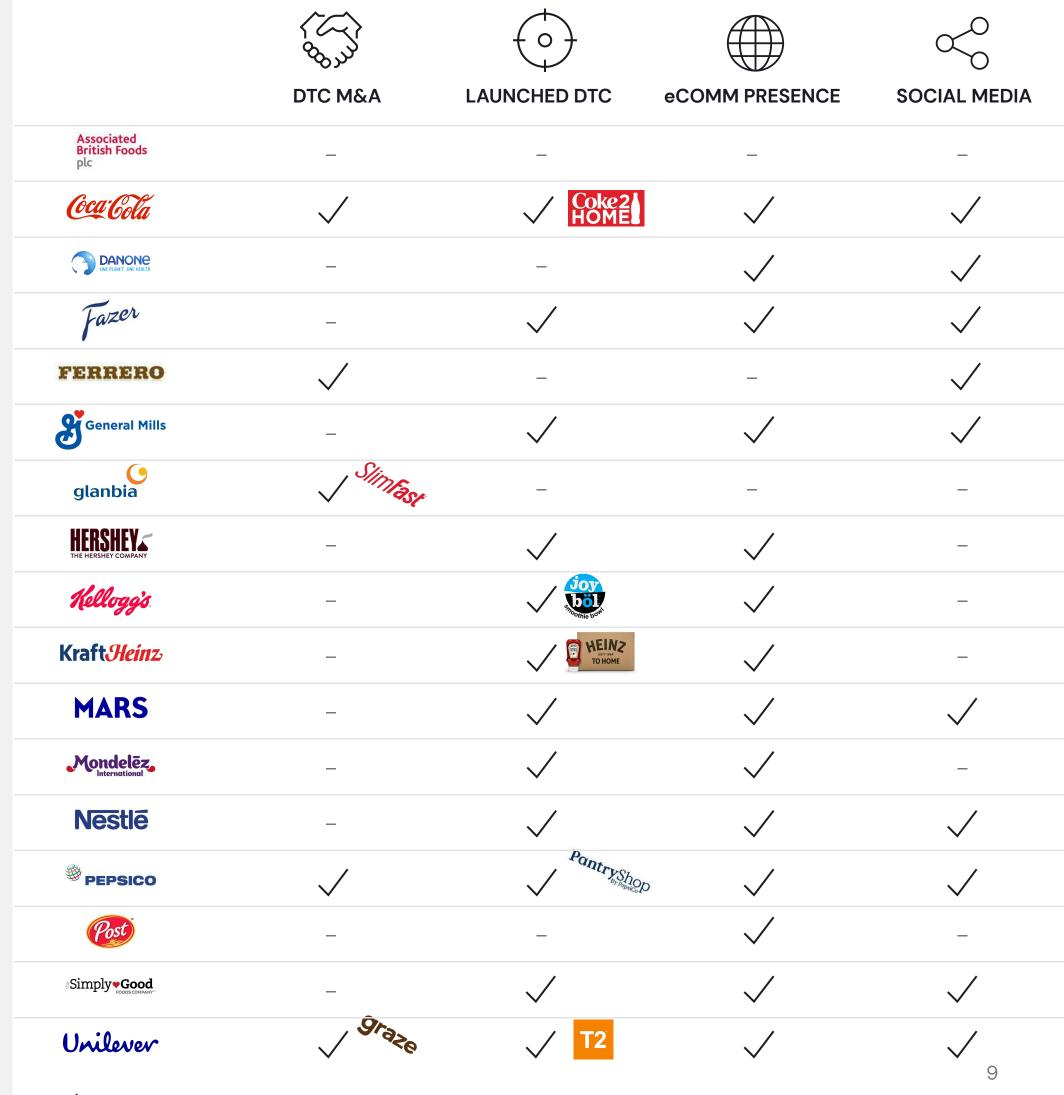
4. Established Supply Chain

- Established supply chain with supplier alternatives
- Diversity in shipping options
- Proven ability to manage customer relationships
- Minimal product stock-outs or supply chain disruptions

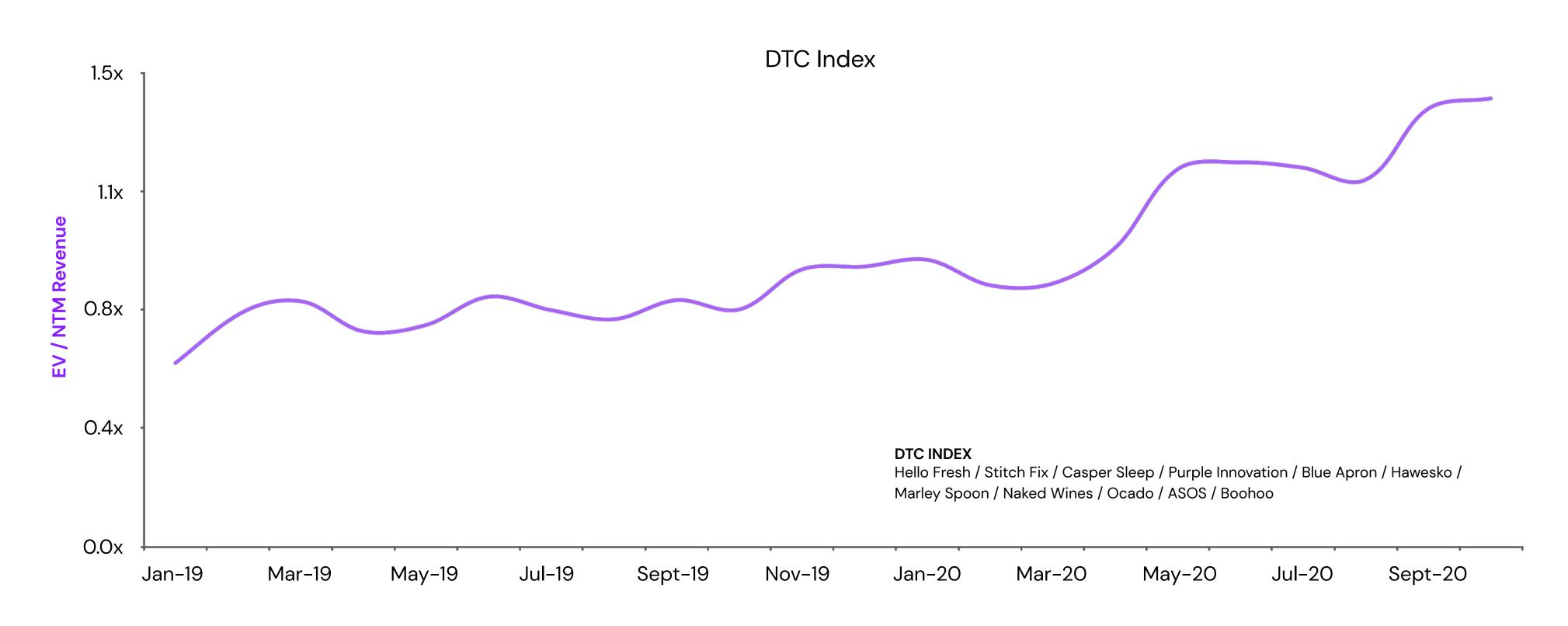
DTC strategies for legacy brands:

Food & Beverage deep-dive

- The DTC channel is starting to get the attention of the large food players looking to find alternative avenues to bolster sales and reach younger consumers
- Given the lack of M&A opportunities in some segments, large food producers have turned to launching their own DTC platform
- CPG companies have shown hesitance in launching DTC due to concerns over disrupting retail relationships
- CPG companies and legacy manufacturers are re-thinking strategies for selling through and competing against Amazon



DTC benchmarking: public valuations over time



Establishing a DIC digital investment thesis

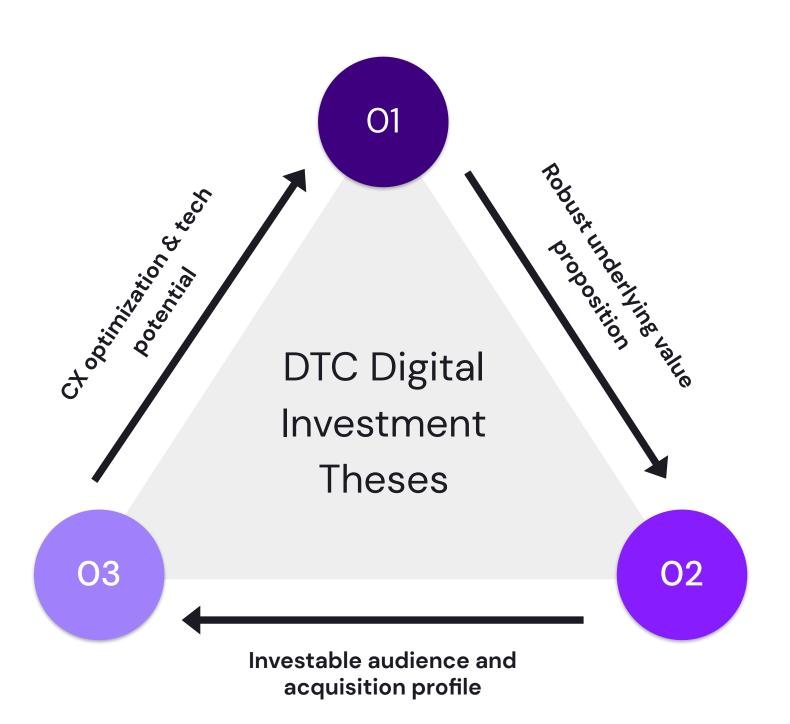
The markers of a rapidly scalable DTC business

In conjunction with commercial and financial evaluations, assessment of digital KPIs can provide confidence in the fundamental health of a business's brand and value proposition, highlighting a strong platform for scale.

Digital KPIs can also indicate opportunities for DTC growth potential across the customer journey.

Provided the business benefits from scalable back-end operations with no underlying technology debt, targeted investment in digital capabilities, data and technology can unlock customer acquisition potential and drive differentiating CX, presenting an attractive investment thesis.

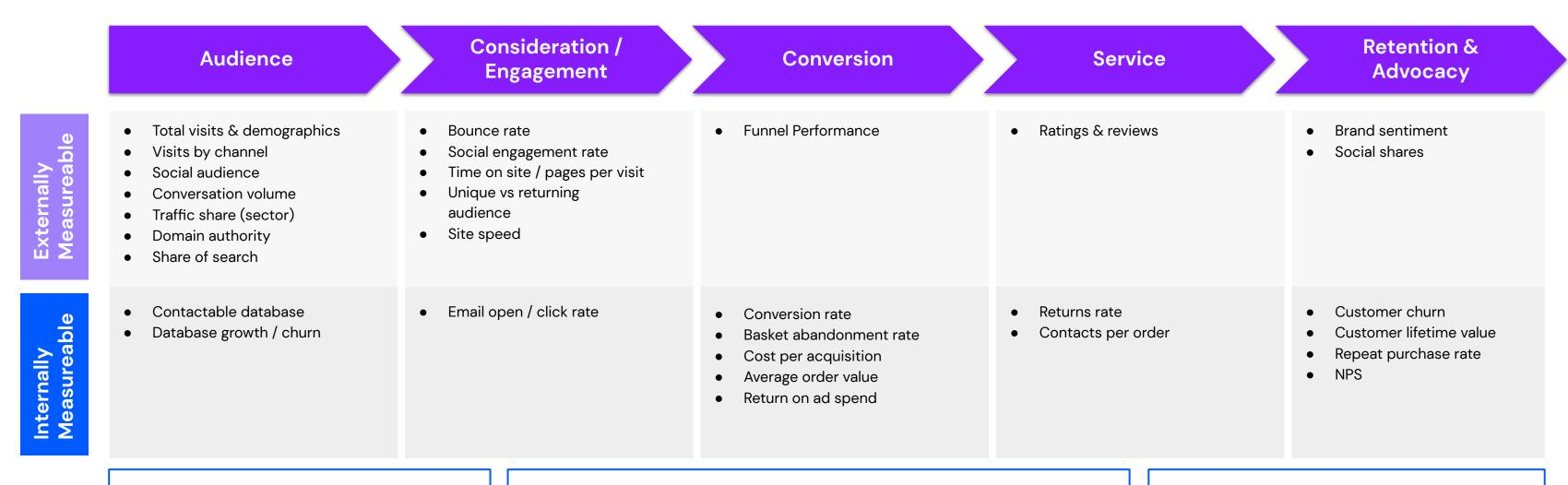
Here, we consider the metrics that matter across the customer journey and the key digital investments that can unlock rapid growth potential for DTC operators.



12

KIN+CARTA

The DTC KPIs that matter and considerations for use



Measurability

Traffic and social analysis tools can provide rich insight into the online performance of DTC businesses from the outside, but many key KPIs are only measurable internally. Careful consideration should be given to the method and consistency by which these are reported to ensure like-for-like comparison.

Benchmark Ability

Many DTC KPIs can be positively or negatively impacted by factors unrelated to the health of the DTC proposition, such as traffic source, price positioning, and channel and device mix – particularly those under Consideration, Conversion and Advocacy stages. Analytics configuration and measurement rules can vary, driving variation in KPI reporting. Rules and definitions should be clarified with management. In general, externally measured KPIs are a more reliable source of benchmarks.

Conversion Rate Caution

Conversion rate is one of the most commonly benchmarked KPIs and also one of those most impacted by variations in proposition and measurement. A full understanding of all the influencers on conversion and consideration of how it has trended are more important than a fixed measure.

KPI Assessment: The underlying value proposition

Value Proposition Fundamentals

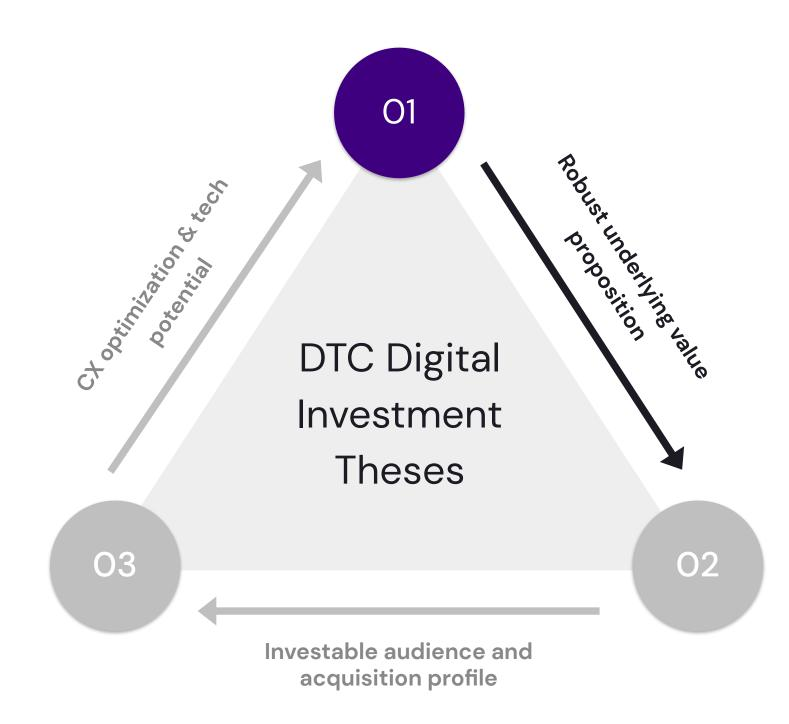
Strong KPIs for ratings & reviews and low returns rate indicates a strong and scalable underlying value proposition.

Brand Lethargy

Falling social conversation, direct traffic and email engagement KPIs, or increasing database churn are all markers of declining brand interest. This should be validated through customer insight.

Proposition Risk

Heavy dependence on paid acquisition coupled with low retention and advocacy metrics are markers of a consumer fad or poor value proposition. Consideration should be given to the sustainability of historic growth.



Reasons to invest



Reasons for caution

KPI Assessment: Scalable customer acquisition profile

Audience Equity

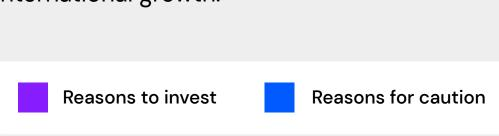
A traffic profile over-indexing on organic search, email and social sources, underpinned by a healthy SEO profile and a substantial contactable database are markers of a sustainable audience resilient to aggressive acquisition tactics from competitors.

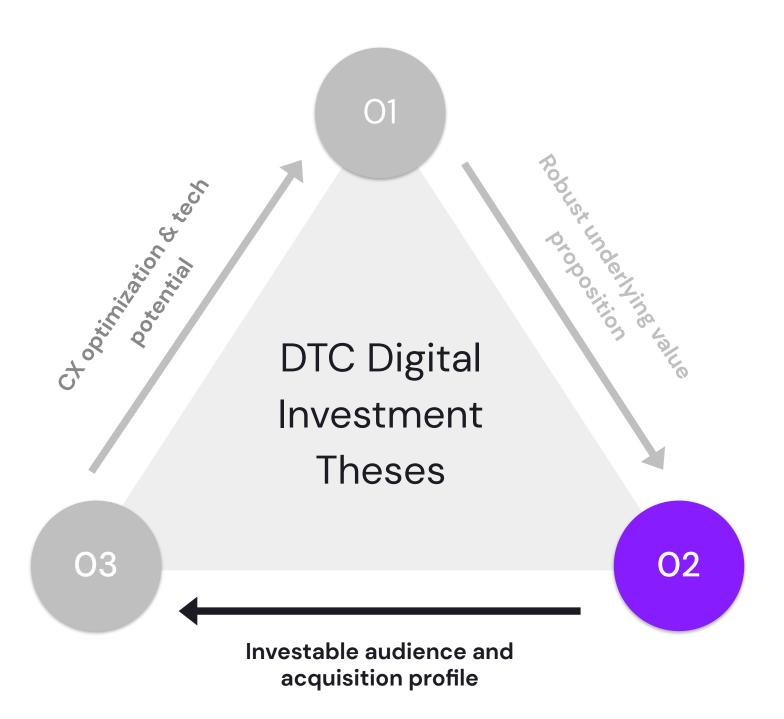
Paid Acquisition Headroom

Businesses under-indexing on paid traffic sources, coupled with low cost per acquisition and a high return on ad spend indicate headroom to rapidly scale through paid acquisition.

Digital Acquisition Saturation

Businesses already ranking well for high volume search terms, with high shares of sector traffic, have limited opportunity for digital acquisition growth. Consideration should be given to non-digital acquisition models and international growth.





15

KPI Assessment: CX optimization opportunity

Engagement Headroom

Low domain authority, social engagement, or email engagement, coupled with strong proposition fundamentals indicate an opportunity to scale audience and conversion through investment in content strategy and digital operations.

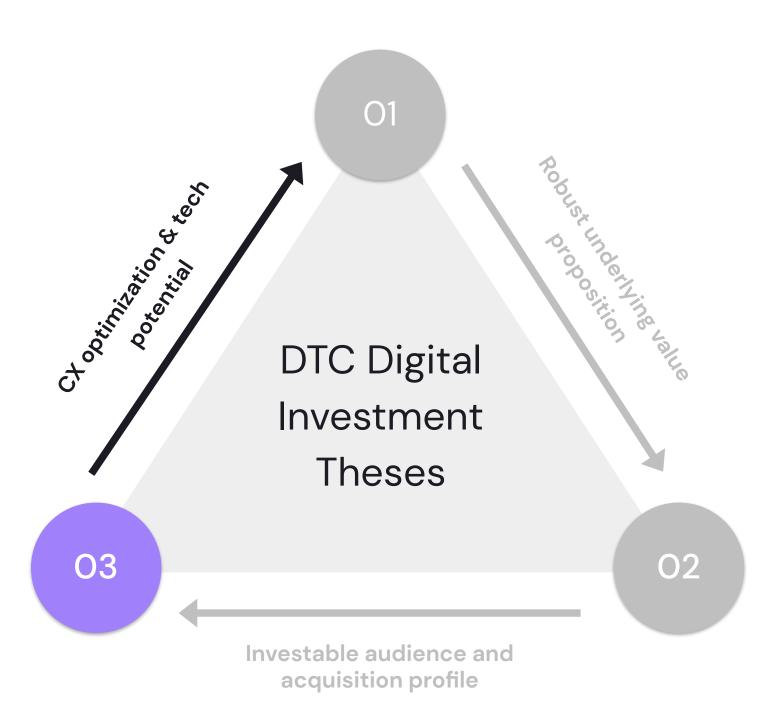
Experience Headroom

High KPIs for bounce rate or basket abandonment, or low KPIs for returning traffic proportion, site speed or conversion, signal CX underperformance. Provided the proposition fundamentals are strong, this indicates an opportunity to drive rapid growth through targeted CX investment.

Lagging Logistics

High contacts per order, a drop off in funnel performance attributable to logistics options and corresponding review feedback highlights an unattractive fulfilment offer. Provided back-end systems and processes are robust, third party integrations may unlock incremental conversion growth.





The operational enablers of DTC scalability: Technology



Connected Data and Cloud Tech Stack



Modern, Scalable Content Management System (CMS) or Digital Experience Platform (DXP)

		(DXP)	
What is this?	How an organization's data assets are connected & where they are stored to align to modern data architecture principles	The technologies used to deliver digital experiences to customers across journey stages and devices	
Why is it important?	Connected data improves customer insight and powers automation and personalization, resulting in better CX & greater marketing ROI	A mismatched, outdated, or poorly configured platform results in poor CX and operational inefficiencies, limiting ROI	
What are the investment considerations?	 Data & analytics people capabilities Core systems modernization (e.g. ERP, CRM systems) Systems integration Cloud modernization 	 CMS or DXP people capabilities Replatforming / website redesign CMS / DXP software Systems integration 	
What are the markers of underinvestment?	 Lack of accurate CLTV KPI No Chief Data Officer or equivalent Siloed data (e.g. CRM, financial, advertising) 'On-premise' systems Immature analytics activation 	 Poor site speed / engagement KPIs Platform misaligned to CX objectives Limited take up of platform functionality / high license fees Undifferentiated design 	
What impact can investment have?	2.6x sales growth over a three year period for businesses that aggregate multiple customer and marketing data sources	50% increase in site speed and 30% increase in conversion for DTC furniture retailer Burrow in the first two months of switching to a headless CMS	

KIN+CARTA

The operational enablers of DTC scalability: Digital capabilities







	Integrated Voice of Customer (VOC) Program	Marketing Attribution & CLTV Modelling	Rapid Experimentation
What is this?	The capabilities (people, processes, and technologies) through which a business collects, disseminates, and actions customer insight	The ability to understand the contributory effect of different marketing channels on key KPI's, including customer lifetime value	A culture of frequent experiment deployment e.g. A/B testing landing pages, adverts etc. to isolate which drives highest ROI
Why is it important?	VOC is core to customer centricity. This drives better decision making and leads to differentiated CX. These insights deliver value across business functions, not just digital	Marketing channels have different roles in driving sales. By understanding this, companies can drive better ROI from marketing investment and customer strategies	Experimentation enables an organization to use customer data to quickly validate effective experience and marketing strategies, improving conversion and saving money
What are the investment considerations?	 VOC software VOC people capabilities & culture 	 Marketing attribution technology Bespoke attribution modelling People capabilities 	 Experimentation software & processes People capabilities & culture
What are the markers of underinvestment?	 No VOC program in place on digital channels VOC viewed as being a marketing benefit / responsibility No ability to measure NPS or CSAT 	 Poor audience and retention KPIs Marketing ROI modelling based on 'last click' only Inability to track customers across channels Poor marketing ROI relative to peers 	 Poor audience, consideration or conversion KPIs No experimentation technology No use of AB testing, or testing confined to limited functions (e.g. marketing)
What impact can investment have?	5.8 point increase in NPS within 9 months for Benefit Cosmetics through introduction of a cloud-based voice of the customer platform and app-based democratization of feedback across business functions	55% increase in return on ad spend for online luxury marketplace Reebonz through cross-platform marketing attribution and search targeting	49% improvement in test drive conversion rates for Lexus using A/B testing and rapid experimentation powered by Google Analytics 360 and Optimize

KIN+CARTA f in ©